

Current carrying capacity

The current carrying is limited by maximum temperature of materials for inserts and contacts including terminals

Specifications

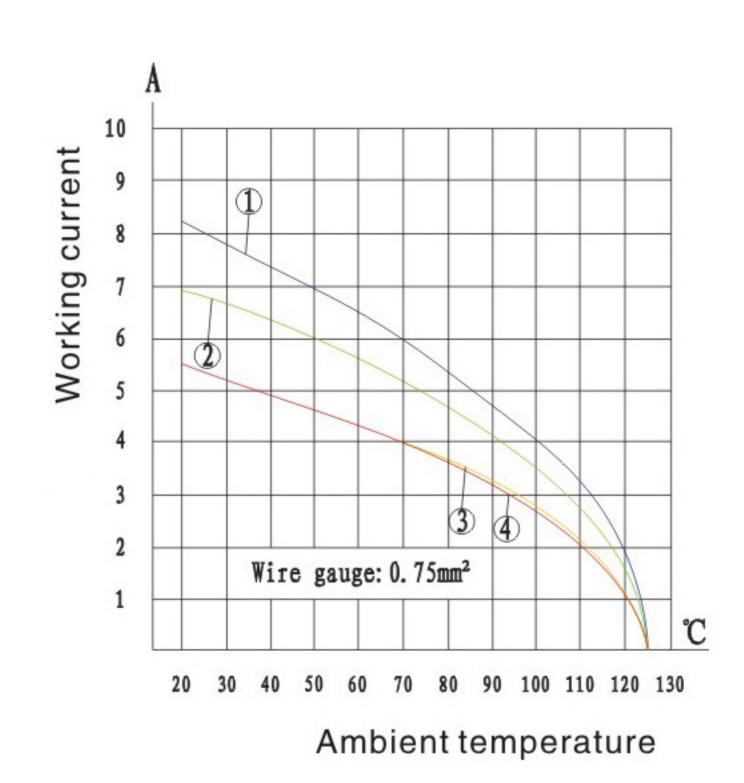
DIN EN 60 664 DIN EN 61 984

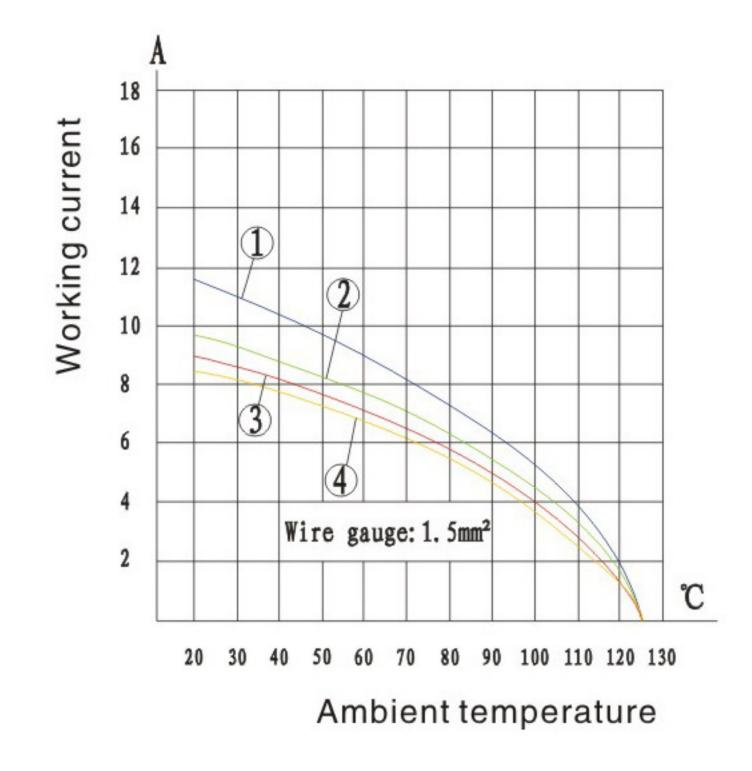
Inserts	
Number of contacts	24,42,72,108,144,216 144(2x72),216(2x108)+PE
	10A 250V 4KV 3
Working current	
See current carrying capacity)	
Working voltage	
Rated impulse voltage	
Pollution degree	

Pollution degree 2 also	10 A 230/400 V 4 KV 2
Insulation resistance	≥10 ¹⁰ Ω
Material	Polycarbonate
Flammability acc.to(UL94)	VO
Limiting temperatures	-40℃~+125℃
Mechanical working life(mating cycles)	≥500
Working voltage acc.to UL/CSA	600V

working voitage acc.to UL/USA	6007
Contacts	
Material	copper alloy
Surface	Gold plated
Surface	Silver plated
Contact resistance	≤3mΩ
Terminal	Crimp terminal
Wire gauge	0.14-2.5mm²(AWG26-14)

DIN EN 60512-5 Control and test procedures according to DIN EN 60512-5





1 HZW-HDD-024	8 HZW-HDD-072
Part of the second s	4 HZW-HDD-108



Hzw-HDD Insert 250V 10A

Number of contacts

24,42,72,108+⊕



TYPE Part number Hoods/Housings



HZW-HDD-024-MC 61 244 024 401 Size HZW-H6B



HZW-HDD-024-FC 61 244 024 402 Size HZW-H6B



HZW-HDD-042-MC 61 244 042 411 Size HZW-H10B



HZW-HDD-042-FC 61 244 042 412 Size HZW-H10B



TYPE Part number Hoods/Housings



HZW-HDD-072-MC 61 244 072 421 Size HZW-H16B



HZW-HDD-072-FC 61 244 072 422 Size HZW-H16B



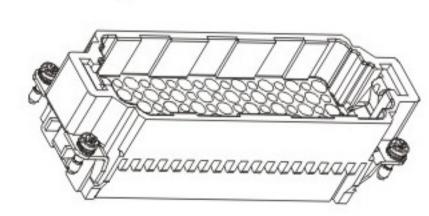
HZW-HDD-I08-MC 61 244 108 431 Size HZW-H24B

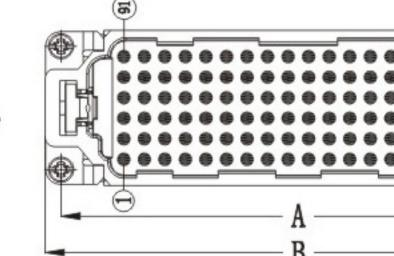


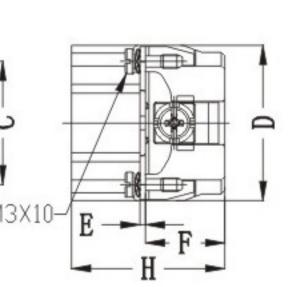
HZW-HDD-108-FC 61 244 108 432 Size HZW-H24B

Drawing (Dimensions in mm)

Male insert (MC)



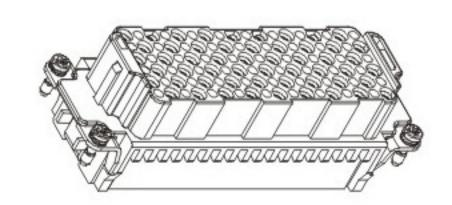


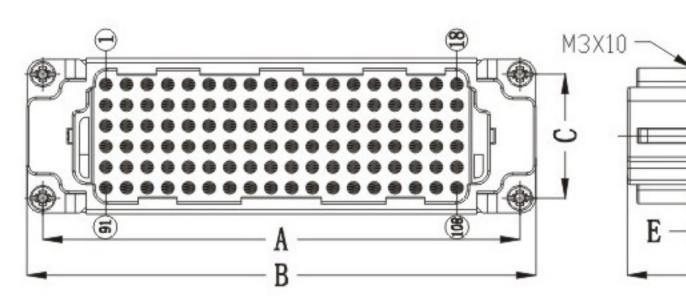


Male insert(M)

number of contacts	А	В	С	D	Е	F	Н
HZW-HDD-024	44	51	27	34	1.2	17.4	33.6
HZW-HDD-042	57	64	27	34	1.2	17.4	33.6
HZW-HDD-072	77.5	84.5	27	34	1.2	17.4	33.6
HZW-HDD-108	104	111	27	34	1.2	17.4	33.6

Female insert (FC)

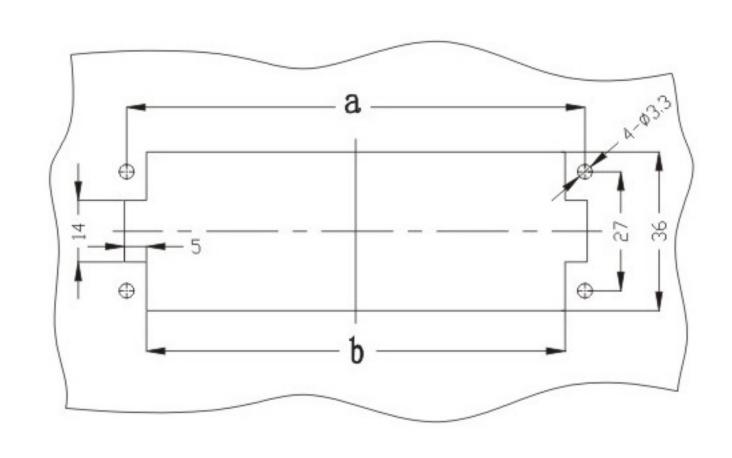




Female insert(F)

number of contacts	Α	В	С	D	Е	F	Н
HZW-HDD-024	44	51	27	34	1.2	17.4	36.1
HZW-HDD-042	57	64	27	34	1.2	17.4	36.1
 HZW-HDD-072	77.5	84.5	27	34	1.2	17.4	36.1
HZW-HDD-108	104	111	27	34	1.2	17.4	36.1

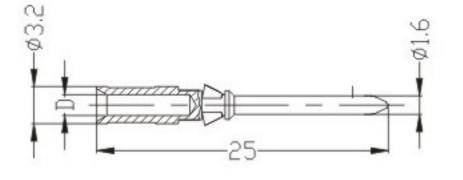
Panel cut out

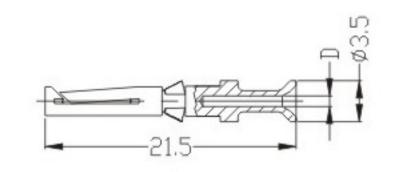


Panel cut out

Size	a	b
HZW-HDD-024	44	35
HZW-HDD-042	57	48
HZW-HDD-072	77.5	68.5
HZW-HDD-108	104	95

Note: Suit hood/housings:Size H6B,H10B,H16B,H24B Hood/Housing detail on "Hood/Housing section





Crimp contacts	Wire ga	D	Stripping length	
Gold plated	0.14-0.37mm ²	AWG 26-22	0.90mm	8mm
	$0.5 mm^2$	AWG 20	1.10mm	8mm
	0.75mm ²	AWG 18	1.30mm	8mm
Silver plated	1.0mm ²	AWG 18	1.45mm	8mm
Cosco	1.5mm ²	AWG 16	1.75mm	8mm
C C C C C C C C C C C C C C C C C C C	2.5mm ²	AWG 14	2.25mm	6mm

Note:

10A Crimp contact pins should order separately, please refer to page III



Hzw-HDD Insert 250V 10A

Number of contacts

144,216+



HZW-HDD-144-MC 6 | 244 | 44 45 | Size HZW-H32B



HZW-HDD-144-FC 6 | 244 | 144 452 Size HZW-H32B



HZW-HDD-216-MC 61 244 216 461 Size HZW-H48B



HZW-HDD-216-FC 61 244 216 462 Size HZW-H48B

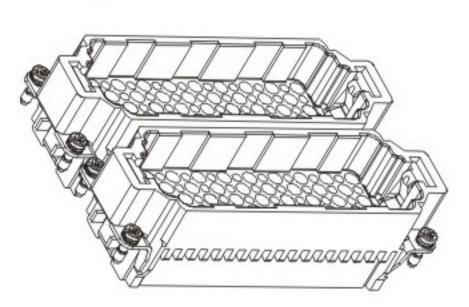
Drawing (Dimensions in mm)

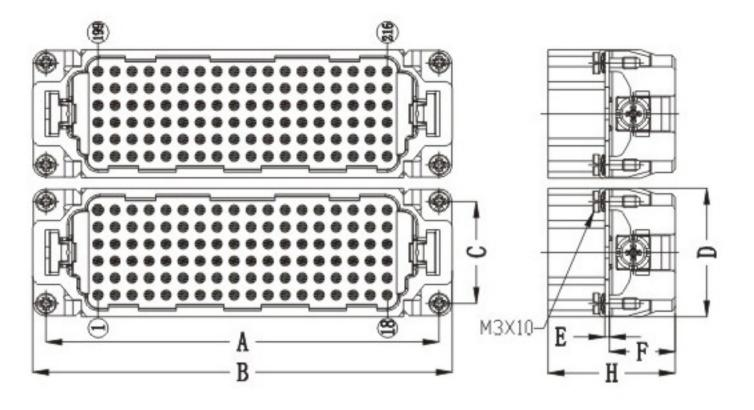
Male insert (MC)

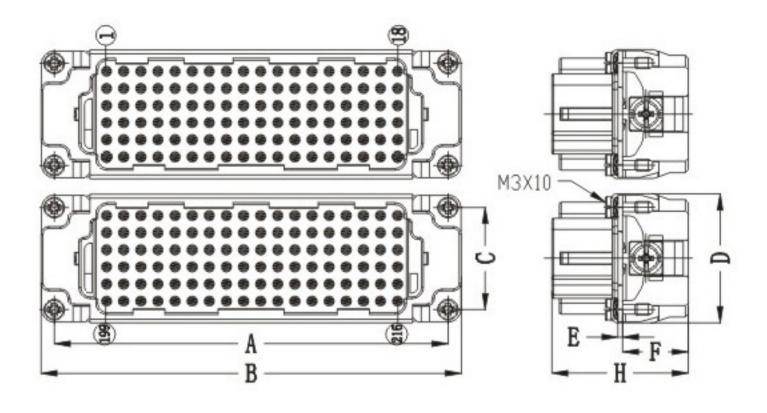
TYPE

Part number

Hoods/Housings



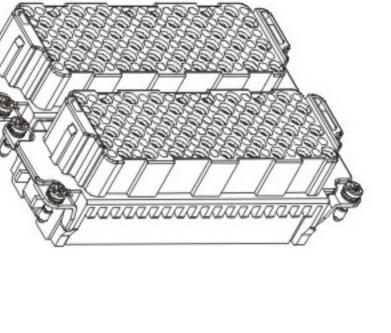




Male insert(M)

number of contacts	Α	В	С	D	Е	F	Н
HZW-HDD-144	77.5	84.5	27	34	1.2	17.4	33.6
HZW-HDD-216	104	111	27	34	1.2	17.4	33.6

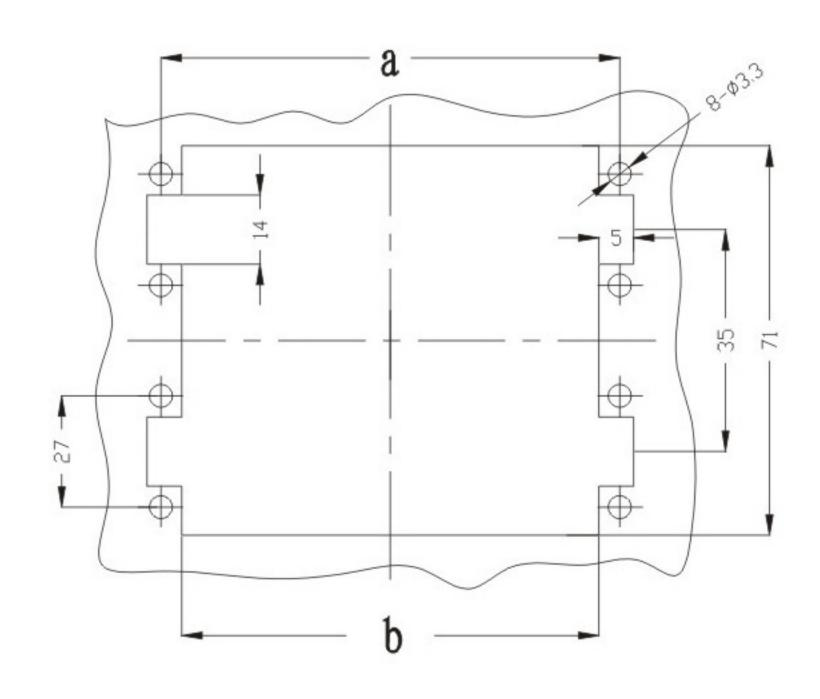
Female insert (FC)



Female insert(F)

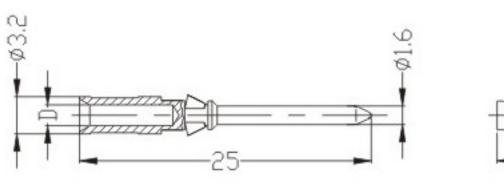
number of contacts	Α	В	С	D	Е	F	Н
HZW-HDD-144	77.5	84.5	27	34	1.2	17.4	36.1
HZW-HDD-216	104	111	27	34	1.2	17.4	36.1

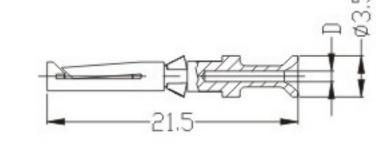
Panel cut out



Panel cut out

Size	a	b
HZW-HDD-144	77.5	68.5
HZW-HDD-216	104	95.0





Crimp contacts	Wire ga	D	Stripping length	
Gold plated	0.14-0.37mm ²	0.90mm	8mm	
	0.5mm ²	AWG 20	1.10mm	8mm
CC2-0	0.75mm ²	AWG 18	1.30mm	8mm
Silver plated	1.0mm ²	AWG 18	1.45mm	8mm
	1.5mm ²	AWG 16	1.75mm	8mm
CCG_0	2.5mm ²	AWG 14	2.25mm	6mm

Note:

10A Crimp contact pins should order separately, please refer to page III

Suit hood/housings:Size H32B,H48B Hood/Housing detail on "Hood/Housing section